
Bakue Commerce Co,.Ltd

- Bakue Commerce Co.,Ltd. is one of the leading companies specializes in indoor construction and decoration products like hardware, bathroom accessories, lights, floor boards, curtains etc. which can provide the one-stop service to match the various demands of our customers worldwide.
- Our head office locates at Dongguan city of Guangdong province, and our production bases located in Zhongshan, Jiangmen ,Foshan etc. cities of Guangdong. Relying on our advanced equipments, technicians, skillful workers, successful marketing and management ,Bakue brand is more and more well-known in many countries.
- We can help to grow your business by offering:
- Efficient one-stop solutions.
 - New products to cope with the changing demands of customers.
 - Customized products and services.
 - Strict quality control and prompt delivery
 - Small orders of OEM or ODM

Service

- 1. One-stop product supply.
 - 2. One-stop project solution.
 - 3. New products to cope with the changing demands of customers.
 - 4. Customized products and services.
 - 5. Strict quality control and prompt delivery.
 - 6. Keeping very good after-sales services.





DdLdS0006-SS



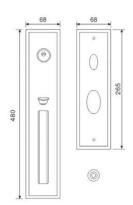
Material: SUS304

Plate Dimension: 480*68mm Door Thickness: 38-60mm

Lock: 64*87 American standard lock body Cylinder: American standard brass cylinder

Backset: 64mm

Central Distance: 87mm





DdLdS0007-SS

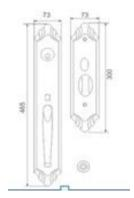
Material: SUS304


Plate Dimension: 465*73mm Door Thickness: 38-60mm

Lock: 64*87 American standard lock body Cylinder: American standard brass cylinder

Backset: 64mm

Central Distance: 87mm





8

DdBbS0007-SS



Material: SUS304

Plate Dimension: 446*68mm Door Thickness: 38-60mm

Lock body: 64*87 American standard lock body Cylinder: American standard brass cylinder

Backset: 64mm

Central Distance: 87mm

DdBbS0008-SS

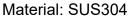


Plate Dimension: 465*73mm Door Thickness: 38-60mm

Lock: 64*87 American standard lock body Cylinder: American standard brass cylinder

Backset: 64mm

Central Distance: 87mm





Material: SUS304

Plate Dimension: 180*50mm Door Thickness: 38-55mm

Lock Body: 5050 mortise lock body Cylinder: Europe style brass cylinder

Backset: 50mm

Center Distance: 50mm



DmWbS0022-SS/SP

DmWbS0023-SS/SP





Material: SUS201/304

Plate Dimension: 200*48mm Door Thickness: 38-55mm

Lock body: 5050 mortise lock body Cylinder: Europe style brass cylinder

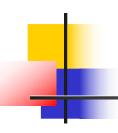
Backset: 50mm

Central Distance: 50mm



DmLdS0015-SS/SP

DmLdS0016-SS/SP



Material: SUS304

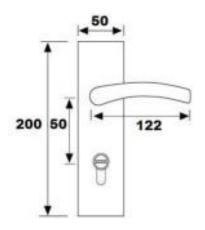
Plate Dimension: 200*50mm

Lock Body: 5050 mortise lock body Cylinder: Europe style brass cylinder

Backset: 50mm

Central Distance: 50mm

Reference Drawing:

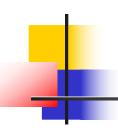








DmBbS0016-SS



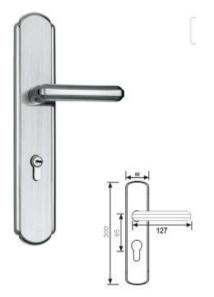
Material: SUS304

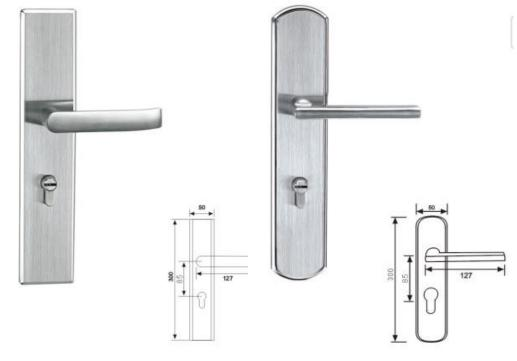
Plate Dimension: 300*50mm

Lock Body: 6085 mortise lock body Cylinder: Europe style brass cylinder

Backset: 60mm

Center Distance: 85mm

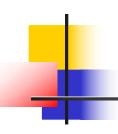




DmWbS0025-SS/SP

DmWbS0026-SS/SP

DmWbS0027-SS/SP



Material: SUS304

Lock Body: 7255 mortise lock body Cylinder: Europe style brass cylinder

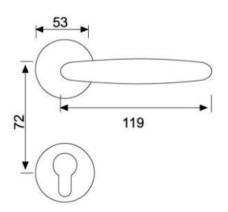
Backset: 72mm

Central Distance: 55mm





Reference Drawing:







DmBbS0017-SS

DmBbS0018-SS



DdWbZ0001-AB

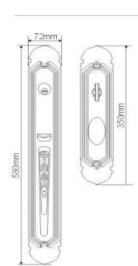
Material: Zinc Alloy

Plate Dimension: 580*72mm Door Thickness: 38-50mm

Lock Body: 7093 American standard lock body Cylinder: American standard brass cylinder

Backset: 70mm

Central Distance: 93mm





DdWbZ0002-AB

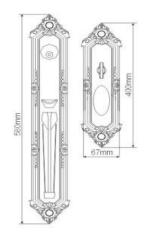
Material: Zinc Alloy

Plate Dimension: 580*72mm Door Thickness: 38-50mm

Lock Body: 7093 American standard lock body Cylinder: American standard brass cylinder

Backset: 70mm

Central Distance: 93mm





DdWbZ0003-SN/CH

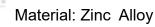
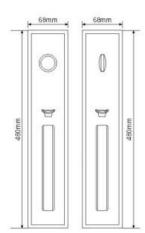


Plate Dimension: 480*68mm Door Thickness: 38-50mm

Lock Body: 6075 mortise lock body Cylinder: Europe style brass cylinder

Backset: 60mm

Central Distance: 75mm





DdWbZ0004-SN/CH

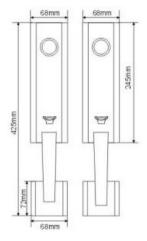
Material: Zinc Alloy

Plate Dimension: 425*68mm Door Thickness: 38-50mm

Lock Body: 6075 mortise lock body Cylinder: Europe style brass cylinder

Backset: 60mm

Central Distance: 75mm












DdBbZ0005-AB



DdBbZ0003-AC



DdBbZ0002-AY





Material: Zinc Alloy

Plate Dimension:170*50mm Door Thickness: 38-55mm

Lock Body: 5050 mortise lock body Cylinder: Europe style brass cylinder

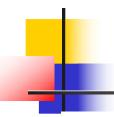
Backset: 50mm

Central Distance: 50mm



DmLdZ0010-SN

DmLdZ0009-SN/CH





DmWbZ0010-SN/CH



DmWbZ0014-SN/CH



DmWbZ0011-SN/CH




DmWbZ0015-SN/CH



DmWbZ0012-SN/CH



DmWbZ0013-SN/CH





DmLdZ0011-SN/CH



DmLdZ0012-SN/CH



DmLdZ0013-SN/CH



DmWbZ0017-SN/CH



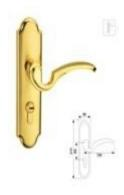
DmWbZ0018-SN/CH



DmWbZ0019-SN/CH



DmWbZ0020-BN/GP



DmWbZ0021-G



DmWbZ0001-AB



00 m

DmWbZ0003-AB



DmWbZ0007-AB



DmWbZ0004-AB




DmWbZ0008-AC



DmWbZ0005-AB



DmWbZ0009-AY







DmWbZ0028-SN



DmBbZ0019-SN





DmWbZ0029-SN





DmBbZ0014-AB





DmWbZ0030-SN





DmBbZ0013-AC



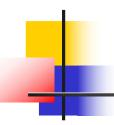


DmWbZ0031-SN





DmBbZ0012-BN/GP



Contact information

Jade Lee

Add: Room 406B, Building 5, Dazhong Pioneer Park, No. 1, Sanhe Road,

Dalang Town, Longhua District, Shenzhen City, China

Tel: 0086-755-21058294 21057934

Cell/ WhatsApp /Wechat: +86-186767 99965

Skype: live:1095074667

Email: jade@bakue.com

Website: www.indoorlock.com